

PAG277Hu01

Polyclonal Antibody to Proteasome 26S Subunit, ATPase 2 (PSMC2)

Organism Species: Homo sapiens (Human)

Instruction manual

FOR RESEARCH USE ONLY NOT FOR USE IN CLINICAL DIAGNOSTIC PROCEDURES

13th Edition (Revised in Aug, 2023)



## [PROPERTIES]

**Source:** Polyclonal antibody preparation

Host: Rabbit

Purification: Antigen-specific affinity chromatography followed by Protein A affinity

chromatography

Traits: Liquid

Concentration: 0.47mg/ml

**UOM:** 100µl

Cross Reactivity: Mouse; Rat

Applications: WB

#### [ IMMUNOGEN ]

Immunogen: Recombinant PSMC2 (Met1~Asn433) expressed in E.coli

Accession No.: RPG277Hu01

## [ APPLICATIONS ]

Western blotting: 0.01-2µg/mL;

Optimal working dilutions must be determined by end user.

#### [FORMULATION]

**Form & Buffer:** Supplied as solution form in 0.01M PBS, pH7.4, containing 0.05% Proclin-300, 50% glycerol.

#### [STORAGE AND STABILITY]

**Storage:** Avoid repeated freeze/thaw cycles.

Store at 4°C for frequent use.

Aliquot and store at -20°C for 24 months.

**Stability Test:** The thermal stability is described by the loss rate. The loss rate was determined by accelerated thermal degradation test, that is, incubate the protein at 37°C for 48h, and no obvious degradation and precipitation were observed. The loss rate is less than 5% within the expiration date under appropriate storage condition.



### [ IDENTIFICATION ]

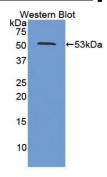
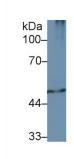



Figure. Western Blot; Sample: Recombinant PSMC2, Human.



Western Blot; Sample: Mouse Spleen lysate;



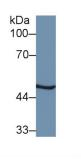
Western Blot; Sample: U2OS cell lysate;

Primary Ab: 2µg/ml Rabbit Anti-Human Primary Ab: 2µg/ml Rabbit Anti-Human PSMC2 Antibody PSMC2 Antibody

Second Ab: 0.2µg/mL HRP-Linked
Caprine Anti-Rabbit IgG Polyclonal
Antibody

(Catalog: SAA544Rb19) Selected

Second Ab: 0.2µg/mL HRP-Linked
Caprine Anti-Rabbit IgG Polyclonal
Antibody
(Catalog: SAA544Rb19) Selected



Western Blot; Sample: Mouse Liver

lysate;

Primary Ab: 2µg/ml Rabbit Anti-Human

PSMC2 Antibody

Second Ab: 0.2µg/mL HRP-Linked

Caprine Anti-Rabbit IgG Polyclonal

Antibody

(Catalog: SAA544Rb19) Selected

# [ IMPORTANT NOTE ]

The kit is designed for research use only, we will not be responsible for any issue if the kit was



used in clinical diagnostic or any other procedures.