Coud-Clone Corp.

СРА294Ge11 100µg BSA Conjugated Glutathione (GSH) Instruction manual

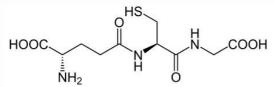
FOR IN VITRO USE AND RESEARCH USE ONLY NOT FOR USE IN CLINICAL DIAGNOSTIC PROCEDURES

11th Edition (Revised in May, 2016)

[PROPERTIES]

Source: Protein Conjugation

Original Structure:



Original Chemical Formula: C₁₀H₁₇N₃O₆S

Original Mol. Mass: 307.3Da

Purity: >90%

Traits: Freeze-dried powder.

Buffer Formulation: PBS, pH7.4.

Applications: Immunogen; Coating Antigen; ELISA; SDS-PAGE.

[<u>USAGE</u>]

Reconstitute in PBS (pH7.4) to a concentration of 0.1-1.0 mg/mL. Do not vortex.

[STORAGE AND STABILITY]

Storage: Avoid repeated freeze/thaw cycles.

Store at 2-8°C for one month.

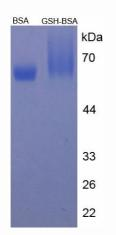
Aliquot and store at -80°C for 12 months.

Stability Test: The thermal stability is described by the loss rate. The loss rate was determined by accelerated thermal degradation test, that is, incubate the protein at 37°C for 48h, and no obvious degradation and precipitation were

Coud-Clone Corp.

observed. The loss rate is less than 5% within the expiration date under appropriate storage condition.

[IDENTIFICATION]





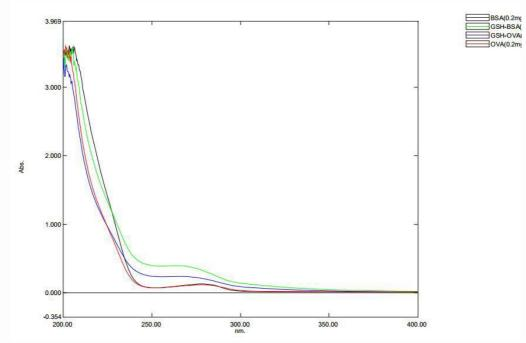


Figure 2. UV-spectrum

1304 Langham Creek Dr. Saine 226, Huashin, TX 77084, USA | 001-388-960-7402 | www.cloud-cloue.us | mail/ii/cloud-clone.as Export Processing Zone, Wuhan, Hubei 430056, PRC | 0086-300-880-0687 | www.cloud-clone.com | mail/ii/cloud-clone.com